Merck Animal Health

EQUINE PRODUCTS

Reference Guide



We are Driven by Passion for Science and Animal Health

Merck Animal Health is not just a company. It's where the science of healthy animals meets the commitment of horse health professionals. We work every day to bring you innovative products and trusted support. We are building on a rich history of providing animal health solutions. However, to help solve the challenges equine veterinarians face, we're not resting on our history alone. Merck Animal Health continues to make significant investments in research and development each year. C The science behind our protection builds off a rich history of innovation but doesn't stop there. Our researchers are behind the scenes looking for tomorrow's solutions. We're listening to what horse owners are concerned with and anticipating tools veterinarians will need. I'm proud of our portfolio today and even more excited about how it will look in the future.

> Wendy E. Vaala, V.M.D., Dipl. ACVIM Merck Animal Health



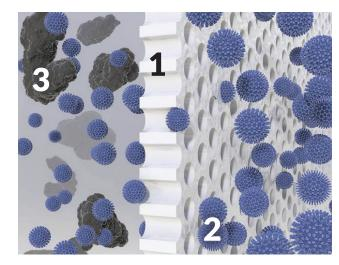
Innovation Backed by Science You Can Trust

Antigen Purification System[™]

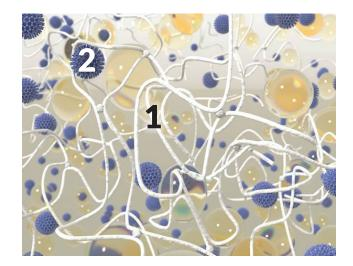
A vaccine can never be too safe. Our technology, known as the Antigen Purification System (APS), has been utilized for more than 20 years to help remove extraneous protein and cellular debris. Using this method of filtration purification allows concentration of antigen while minimizing the presence of extraneous protein and cellular debris that can contribute to vaccineassociated adverse events. By purifying the vaccines with the APS, we reduce the debris that can cause undesirable injection site reactions in the horse.

Exclusive Havlogen[®] Adjuvant

Our killed vaccines are highly efficacious, in part, because of our exclusive Havlogen adjuvant. Havlogen is an emulsive, lipid-based, carbopol polymer cross-linking adjuvant. Havlogen stimulates the immune system to produce high, long-lasting levels of protection through the slow release and gradual absorption of antigen. Due to the composition of Havlogen, the vaccine maintains suspension without separation and settling in the vial resulting in consistency and potency in every dose. By combining our APS system and Havlogen adjuvant, we are able to produce a line of killed virus vaccines that are highly efficacious and have an exceptional safety profile shown to be 98% reaction-free in field safety trials¹.



The microfilter (1) technology in the Merck APS helps purify the vaccine antigen (2) by filtering out unwanted extraneous proteins (3) that may be involved with injection site reactions.



Havlogen is a proprietary adjuvant that is comprised of a lipid-based, carbopol polymer cross-linking suspension (1) that, when combined with the antigen (2), enhances antigen presentation through the slow release and gradual absorption of the antigen.

CThe only thing a vaccine should provide is protection. That's why Merck uses state-of-the-art technology in all its products to minimize risk of reactions and provide consistency in each and every dose. D. Craig Barnett, DVM Merck Animal Health Equine Professional Services



Vaccines



PRESTIGE[®] 5 + WNV ENCEPHALOMYELITIS - RHINOPNEUMONITIS -INFLUENZA - WEST NILE VIRUS VACCINE

EASTERN & WESTERN, KILLED VIRUS, KILLED FLAVIVIRUS CHIMERA TETANUS TOXOID

This product has been shown to be effective for the vaccination of healthy horses six months of age or older against Eastern and Western encephalomyelitis viruses, EIV, EHV-1, EHV-4, tetanus, and West Nile virus. Duration of immunity has been shown to be at least 6 months for EIV. Duration of immunity for Eastern and Western encephalomyelitis viruses, EHV-1, EHV-4, tetanus, and West Nile virus has not been established. For more information regarding safety and efficacy data, go to productdata.aphis.usda.gov. This product has been shown to be effective against virus shedding of EIV, EHV-1 and EHV-4, and encephalitis and viremia caused by West Nile virus.

1 x 10 mL, 10 x 1 mL

PRESTIGE[®] 5 ENCEPHALOMYELITIS - RHINOPNEUMONITIS -

INFLUENZA VACCINE

ASTERN AND WESTERN, KILLED VIRUS **FETANUS TOXOID**

This product has been shown to be effective for the vaccination of healthy horses six months of age or older against Eastern and Western encephalomyelitis viruses, EIV, EHV-1, EHV-4 and tetanus. Duration of immunity has been shown at six months for EIV. Duration of immunity for Eastern and Western Encephalomyelitis Viruses, EHV-1, EHV-4 and tetanus has not been established. For more information regarding safety and efficacy data, go to productdata.aphis.usda.gov. This product has been shown to be effective against virus shedding of EIV and EHV-1.

1 x 10 mL, 10 x 1 mL



PRESTIGE[®] 4

ENCEPHALOMYELITIS - INFLUENZA VACCINE TETANUS TOXOID

This product has been shown to be effective for the vaccination of healthy horses six months of age or older against Eastern and Western encephalomyelitis viruses, EIV and tetanus. Duration of immunity has been shown at six months for EIV. Duration of immunity has not been established for Eastern and Western Encephalomyelitis and Tetanus. For more information regarding safety and efficacy data, go to *productdata.aphis.usda.gov*. This product has been shown to be effective against virus shedding of EIV.

1 x 10 mL, 10 x 1 mL

PRESTIGE[®] 3 + WNV ENCEPHALOMYELITIS - WEST NILE VIRUS VACCINE

EASTERN & WESTERN, KILLED VIRUS, KILLED FLAVIVIRUS **TETANUS TOXOID**

This product has been shown to be effective for the vaccination of healthy horses six months of age or older against Eastern and Western encephalomyelitis viruses, tetanus and West Nile Virus. Duration of immunity has not been established. For more information regarding safety and efficacy data, go to productdata.aphis.usda.gov. This product has been shown to be effective against encephalitis and viremia caused by West Nile Virus.



PRESTIGE[®] 3

ENCEPHALOMYELITIS VACCINE TETANUS TOXOID

This product has been shown to be effective for the vaccination of healthy horses six months of age or older against Eastern and Western encephalomyelitis viruses and tetanus. Duration of immunity has not been established. For more information regarding safety and efficacy data, go to productdata.aphis.usda.gov.

1 x 10 mL. 10 x 1mL

PRESTIGE[®] 2 EQUINE RHINOPNEUMONITIS - INFLUENZA VACCINE



This product has been shown to be effective for the vaccination of healthy horses six months of age or older against EIV, ÉHV-1 and EHV-4. Duration of immunity has been shown at six months for EIV. Duration of immunity for EHV-1 and EHV-4 has not been established. For more information regarding safety and efficacy data, go to productdata.aphis.usda.gov. This product has been shown to be effective against virus shedding of EIV and EHV-1.

1 x 10 mL, 10 x 1 mL

PRESTIGE[®] EHV 1&4 EQUINE RHINOPNEUMONITIS VACCINE

KILLED VIRUS

This product has been shown to be effective for the vaccination of healthy horses six months of age or older against EHV-1 and EHV-4. Duration of immunity has not been established For more information regarding safety and efficacy data, go to productdata.aphis.usda.gov. This product has been shown to be effective against virus shedding of EHV-1 and EHV-4.

1 x 10 mL

PRESTIGE® WNV WEST NILE VIRUS VACCINE

KILLED FLAVIVIRUS CHIMERA

This product has been shown to be effective for the vaccination of healthy horses six months of age or older against West Nile Virus. Duration of immunity has not been established. For more information regarding safety and efficacy data, go to productdata.aphis.usda.gov. This product has been shown to be effective against encephalitis and viremia caused by West Nile Virus.

1 x 10 mL, 10 x 1 mL

PRESTIGE[®] PRODIGY[®]

EQUINE RHINOPNEUMONITIS VACCINE KILLED VIRUS

This product has been shown to be effective for the vaccination of healthy horses six months of age or older against abortion and respiratory disease caused by EHV-1. Duration of immunity has not been established. For more information regarding safety and efficacy data, go to productdata.aphis.usda.gov.

1 x 20 mL, 10 x 2 mL

PRESTIGE® Tetanus TETANUS TOXOID

This product has been shown to be effective for the vaccination of healthy horses, cattle, swine and sheep six months of age or older against tetanus.

10 x 1 mL

PRESTIGE® EQUIRAB® RABIES VACCINE

KILLED VIRUS

This product has been shown to be effective for the vaccination of healthy horses 4 months of age or older against rabies virus. Duration of immunity for rabies virus is at least 14 months. For more information regarding safety and efficacy data, go to productdata.aphis.usda.gov.

1 x 10 mL, 10 x 1 mL

Vaccine Chart





1 x 10 mL, 10 x 1 mL







FLU AVERT[®] I.N. EQUINE INFLUENZA VACCINE

MODIFIED LIVE VIRUS - FOR INTRANASAL USE ONLY

This product has been shown to be effective for the vaccination of healthy horses 11 months of age or older against disease caused by EIV. Duration of immunity has been shown to be at least 6 months. For more information regarding safety and efficacy data, go to productdata.aphis.usda.gov. This product contains influenza A/Equine 2/Kentucky/91 (H3N8). Efficacy was demonstrated against A/Equine 2/Kentucky/91 (H3N8) and the duration of immunity was demonstrated against A/Equine/Kentucky/99 (H3N8). This product has been shown to be effective against virus shedding of EIV.

10 x 1 mL

Pharmaceuticals



BANAMINE[®] Paste/Injectable (flunixin meglumine)

BANAMINE[®] (flunixin meglumine) Paste and BANAMINE[®] (flunixin meglumine) Injectable Solution are recommended for the alleviation of inflammation and pain associated with musculoskeletal disorders in the horse. BANAMINE® Injectable is also recommended for the alleviation of visceral pain associated with colic in the horse.

100 mL vial, 250 mL vial 30 g syringe

IMPORTANT SAFETY INFORMATION

BANAMINE® Paste: Not for use in horses intended for food There are no known contraindications to this drug when used as directed. Do not use in horses showing hypersensitivity to flunixin meglumine. The effect of BANAMINE[®] Paste on pregnancy has not been determined. Concomitant use of BANAMINE® Paste with other anti-inflammatory drugs such as NSAIDs and corticosteroids should be avoided or closely monitored.

BANAMINE® Injectable Solution: Not for use in horses intended for food. There are no known contraindications to this drug when used as directed. Intra-arterial injection should be avoided to avoid adverse reactions. Do not use in horses showing hypersensitivity to flunixin meglumine. The effect of BANAMINE® Injectable Solution on pregnancy has not been determined. Concomitant use of BANAMINE® Injectable Solution with other anti-inflammatory drugs such as NSAIDs and corticosteroids should be avoided or closely monitored. In horses, rare instances of anaphylactic-like reactions some of which have been fatal have been reported, primarily following intravenous use.



DOLOREX[®] (butorphanol tartrate injection)

DOLOREX[®] (butorphanol tartrate injection) is indicated for the relief of pain associated with colic in adult horses and yearlings. Clinical studies in the horse have shown that butorphanol tartrate injection alleviates abdominal pain associated with torsion, impaction, intussusception, spasmodic and tympanic colic and postpartum pain.

10 mg/mL 50 mL vial

IMPORTANT SAFETY INFORMATION FOR USE IN HORSES ONLY. NOT FOR USE IN HORSES INTENDED FOR FOOD. DOLOREX®, a potent analgesic, should be used with caution with other sedative or analgesic drugs as these are likely to produce additive effects. There are no well controlled studies using butorphanol in breeding horses, weanlings, and foals. Therefore, the drug should not be used in these groups. In clinical trials in horses, the most commonly observed side effect was slight ataxia which lasted 3 to 10 minutes. Marked ataxia was reported in 1.5% of the 327 horses treated. Mild sedation was reported in 9% of the horses.



E-SE[®] (selenium, vitamin E)

E-SE® Injection is recommended for the control of the following clinical signs when associated with myositis (Selenium-Tocopherol Deficiency) syndrome: rapid respiration, profuse sweating, muscle spasms and stiffness, elevated SGOT.

100 mL vial

IMPORTANT SAFETY INFORMATION

Intravenous administration if elected should be by slow injection. Selenium is toxic if administered in excess Anaphylactoid reactions some of which have been fatal, have been reported in horses. Medications have been reported to cause major adverse reactions in horses should be avoided when E-SE® is administered. Not to be used in horses intended for food. For complete product information, please see package insert.



PANACUR[®] (fenbendazole) Paste 10%

PANACUR® (fenbendazole) Paste 10% is indicated for the control of large strongyles (*Strongylus* edentates, S. equinus, S. vulgaris), encysted early third stage (hypobiotic), late third stage and fourth stage cyathostome larvae, small strongyles, pinworms (Oxyuris equi), ascarids (Parascaris equorum) and arteritis caused by fourth stage larvae of Strongylus vulgaris in horses.

PANACUR[®] (fenbendazole) Paste 10% is approved for use concomitantly with an approved form of trichlorfon. Trichlorfon is approved for the treatment of stomach bots (Gastrophilus spp.) in horses.

12 x 25 g syringes

IMPORTANT SAFETY INFORMATION

Consult your veterinarian for assistance in the diagnosis treatment and control of parasitism. When using PANACUR® (fenbendazole) Paste 10% concomitantly with trichlorfon refer to the manufacturer's labels for use and cautions for trichlorfon. Do not use in horses intended for human consumption.

PANACUR® (fenbendazole) PowerPac

PANACUR® fenbendazole) PowerPac is indicated for the control of large strongyles (*Strongylus* edentates, S. equinus, S. vulgaris), encysted early third stage (hypobiotic), late third stage and fourth stage cyathostome larvae, small strongyles, pinworms (Oxyuris equi), ascarids (Parascaris *equorum*) and arteritis caused by fourth stage larvae of Strongylus vulgaris in horses.

PANACUR[®] (fenbendazole) Paste 10% is approved for use concomitantly with an approved form of trichlorfon. Trichlorfon is approved for the treatment of stomach bots (Gastrophilus spp.) in horses

5 x 57 g syringes

IMPORTANT SAFETY INFORMATION

Consult your veterinarian for assistance in the diagnosis, treatment and control of parasitism. When using PANACUR® (fenbendazole) Paste 10% concomitantly with trichlorfon refer to the manufacturer's labels for use and cautions for trichlorfon. Do not use in horses intended for human consumption.

PROTAZIL®

(1.56% diclazuril) Antiprotozoal Pellets

PROTAZIL® (1.56% diclazuril) Antiprotozoal Pellets are indicated for the treatment of equine protozoal myeloencephalitis (EPM) caused by Sarcocystis neurona in horses.

24lh nail

IMPORTANT SAFETY INFORMATION

Use of PROTAZIL® (1.56% diclazuril) Antiprotozoal Pellets is contraindicated in horses with known hypersensitivity to diclazuril. Safe use in horses used for breeding purposes, during pregnancy, or in lactating mares has not been evaluated. The safety of PROTAZIL® (1.56% diclazuril) Antiprotozoal Pellets with concomitant therapies in horses has not been evaluated. For use in horses only. Do not use in horses intended for human consumption. Not for human use. Keep out of reach of children. For complete safety information, please read label.

REGU-MATE[®] (altrenogest) Solution 0.22%

REGU-MATE[®] (altrenogest) Solution 0.22% is indicated to suppress estrus in mares. Suppression of estrus allows for a predictable occurrence of estrus following drug withdrawal. This facilitates the attainment of regular cyclicity during the transition from winter anestrus to the physiological breeding season. Suppression of estrus will also facilitate management of prolonged estrus conditions. Suppression of estrus may be used to facilitate scheduled breeding during the physiological breeding season.

1,000 mL bottle

IMPORTANT SAFETY INFORMATION REGU-MATE® (altrenogest) Solution 0.22% is contraindicated for use in mares having a previous or current history of uterine inflammation. Pregnant women or women who suspect they are

pregnant should not handle REGU-MATE®

SALIX[®]

(furosemide injection)

SALIX[®] is an effective diuretic possessing a wide therapeutic range. Pharmacologically it promotes the rapid removal of abnormally retained extracellular fluids. The rationale for the efficacious use of diuretic therapy is determined by the clinical pathology producing the edema. SALIX® is indicated for the treatment of edema, (pulmonary congestion, ascites) associated with cardiac insufficiency and acute noninflammatory tissue edema.

The continued use of heart stimulants, such as digitalis or its glycosides is indicated in cases of edema involving cardiac insufficiency.

50 mL vial

IMPORTANT SAFETY INFORMATION

SALIX® (furosemide injection) is a highly effective diureticsaluretic which if given in excessive amounts may result in dehydration and electrolyte imbalance, enhancing the risk of circulatory collapse, thrombosis, and embolism. The animal should be observed for early signs of fluid depletion with electrolyte imbalance, and corrective measures should be administered. See package insert for full information regarding contraindications, warnings, and precautions. SALIX® (furosemide injection) may lower serum calcium levels and cause tetany in rare cases of animals having an existing hypocalcemic tendency. Milk taken from dairy cattle during treatment and for 48 hours (four milkings) after the last treatment must not be used for food. Cattle must not be slaughtered for food within 48 hours following last treatment. Do not use in horses intended for human consumption.



To learn more about Merck Animal Health equine products please contact your equine sales representative or call 1-800-521-5767

BANAMINE[®] (flunixin meglumine paste)

Paste – 1500 mg flunixin/syringe For Oral Use in Horses Only

CAUTION Federal law restricts this drug to use by or on the order of a licensed veterinarian

DESCRIPTION Each 30-g syringe of BANAMINE Paste contains flunixin meglumin equivalent to 1500 mg flunixin.

INDICATIONS BANAMINE Paste is recommended for the alleviation of inflammation and pain associated with musculoskeletal disorders in the horse.

ACTIVITY Flunixin mealumine is a potent. nonnarcotic, nonsteroidal, analgesic agent with anti-inflammatory and antipyretic activity. It is significantly more potent than pentazocine, meperidine, and codeine as an analgesic in the rat yeast paw test. Oral studies in the horse show onset of flunixin activity occurs within 2 hours of administration. Peak response occurs between 12 and 16 hours and duration of activity is 24 to 36 hours.

CONTRAINDICATIONS There are no known contraindications to this drug when used as directed

WARNING Do not use in horses intended for human consumption

PRECAUTIONS The effect of BANAMINE Paste on pregnancy has not been determined. Studies to date show there is no detrimental effect on stallion spermatogenesis with or following the recommended dose of BANAMINE Paste

SIDE EFFECTS During field studies with BANAMINE Paste, no significant side effects were reported.

DOSAGE AND ADMINISTRATION The

recommended dose of flunixin is 0.5 ma per Ib of body weight once daily. The BANAMINE Paste syringe, calibrated in twelve 250-lb weight increments, delivers 125 mg of flunixin for each 250 lbs (see dosage table). One syringe will treat a 1000-lb horse once daily for 3 days or three 1000-lb horses one time

DOSAGE TABLE				
Syringe Mark*	Horse Weight (Ibs)	BANAMINE Paste Delivered(g)	Mg Flunix Delivered	
0	-	-	-	
250	250	2.5	125	
500	500	5.0	250	
750	750	7.5	375	
1000	1000	10.0	500	
*Use dial edge nearest syringe barrel to mark dose.				

The paste is orally administered by inserting the nozzle of the syringe through the interdental space and depositing the required amount of paste on the back of the tongue by depressing the plunger.

Treatment may be given initially by intravenous or intramuscular injection of BANAMINE Solution, followed by BANAMINE Granules or BANAMINE Paste on Days 2 to 5. BANAMINE treatment should not exceed 5 consecutive days

TOXICITY No toxic effects were observed in rats given oral flunixin 2 mg/kg per day for 42 days. Higher doses produced ulceration of the gastrointestinal tract. The emetic dose in dogs is between 150 and 250 mg/kg. Flunixin was well tolerated in monkeys dosed daily with 4 mg/kg for 56 days. No adverse effects occurred in horses dosed orally with 1.0 or 1.5 mg/lb for 15 consecutive days

HOW SUPPLIED BANAMINE Paste, 1500 mg is available in a single 30-g svringe Do not Freeze. Store below 25°C (77°F).

For patent information: http://www.merck.com/product/patent/ home.html Approved by FDA under NADA #137-409 Made in France Copyright© 2011, 2019 Intervet Inc., a subsidiary of Merck & Co., Inc., Madison, NJ. 07940. All rights reserved. Rev. 03/2019

BANAMINE[®]

Intervet/Merck Animal Health PRODUCT INFORMATION NADA #101-479, Approved by FDA. (flunixin meglumine injection) 50 mg/mL Veterinary

Only for Intravenous Use in Beef and Dairy Cattle, Not for Use in Dry Cows and Veal Calves, For Intravenous and Intramuscular Use in Horses.

CAUTION

Federal law restricts this drug to use by or on the order of a licensed veterinarian

DESCRIPTION Each milileter of BANAMINE (flunixin mealumine injection) contains 50 mg flunixin (equivalent to 83 mg flunixin meglumine), 0.1 mg edetate disodium, 2.5 mg sodium formaldehvde sulfoxylate. 4.0 mg diethanolamine, 207.2 mg propylene glycol; 5.0 mg phenol as preservative, hydrochloric acid, water for injection qs.

PHARMACOLOGY Flunixin meglumine is a potent, non-narcotic, nonsteroidal, analgesic agent with anti-inflammatory and antipyretic activity. It is significantly more potent than pentazocine, meperidine, and codeine as an analgesic in the rate yeast paw test.

Horse: Flunixin is four times as potent on a mg-per-mg basis as phenylbutazone as measured by the reduction in lameness and swelling in the horse. Plasma half-life in horse serum is 1.6 hours following a single dose of 1.1 mg/kg. Measurable amounts are detectable in horse plasma at 8 hours postiniection.

Cattle: Flunixin meglumine is a weak acid (pKa=5.82)¹ which exhibits a high degree of plasma protein binding (approximately 99%). However, free (unbound) drug appears to readily partition into body tissues (V predictions range from 297 to 782 mL/kg.2-5 Total

body water is approximately equal to 570 mL/kg).6

In cattle, elimination occurs primarily through biliary excretion.7 This may, at least in part, explain the presence of multiple peaks in the blood concentration/time profile following IV administration.²

In healthy cattle, total body clearance has been reported to range from 90 to 151 mL/ ka/hr.²⁻⁵ These studies also report a large discrepancy between the volume of distribution at steady state (V_{ss}) and the volume of distribution associated with the terminal elimination phase (V_a). This discrepancy appears to be attributable to extended drug elimination form a deep compartment.⁸ The terminal half-life has been shown to vary from 3.14 to 8.12 hours.²⁻ Flunixin persists in inflammatory tissues⁹ and is associated with anti-inflammatory properties which extend well beyond the period associated with detectable plasma drug concentrations.^{4,9} These observations account for the counterclockwise hysteresis associated with flunixin's pharmacokinetic/ pharmacodynamic relationships.¹ erefore, prediction of drug concentrations

based upon the estimated plasma terminal elimination half-life will likely underestimate both the duration of drug action and the concentration of drug remaining at the site of activity

INDICATIONS Horse: BANAMINE (flunixin meglumine injection) is recommended for the alleviation of inflammation and pain associated with musculoskeletal disorders in the horse. It is also recommended for the alleviation of visceral pain associated with colic in the horse. Cattle: BANAMINE (flunixin meglumine

injection) is indicated for the control of pyrexia associated with bovine respiratory disease, endotoxemia and acute bovine mastitis. BANAMINE is also indicated for the control of inflammation in endotoxemia

DOSE AND ADMINISTRATION USE WITHIN 28 DAYS OF FIRST PUNCTURE AND PUNCTURE A MAXIMUM OF 10 TIMES. WHEN USING A DRAW-OFF SPIKE OF NEEDLE WITH BORE DIAMETER LARGER THAN 18 GAUGE DISCARD ANY PRODUCT REMAINING IN THE VIAL IMMEDIATELY AFTER USE.

Horse: The recommended dose for musculoskeletal disorders is 0.5 mg per pound (1 mL/100 lbs) of body weight once daily. Treatment may be given by intravenous or intramuscular injection and repeated for up to 5 days. Studies show onset of activity is within 2 hours. Peak response occurs between 12 and 16 hours and duration of activity is 24-36 hours. The recommended dose for the alleviation

of pain associated with equine colic is 0.5 mg per pound of body weight. Intravenous administration is recommended for prompt relief. Clinical studies show pain is alleviated in less than 15 minutes in many cases. Treatment nay be repeated when signs of colic recur During clinical studies approximately 10% of the horses required one or two additional treatments. The cause of colic should be determined and treated with concomitant therapy

Cattle: The recommended dose for control of pyrexia associated with bovine respiratory disease and endotoxemia and control of inflammation in endotoxemia, is 1.1 to 2.2 mg/ kg (0.5 to 1 mg/lb; 1 to 2 mL per 100 lbs) of body weight given by slow intravenous administration either once a day as a single dose or divided into two doses administered at 12-hour intervals for up to 3 days. The tota daily dose should not exceed 2.2 mg/kg (1.0 mg/lb) of body weight. Avoid rapid intravenous administration of the drug. The recommended dose for acute bovine mastitis is 2.2 mg/kg (1 mg/lb; 2 mL per 100 lbs) of body weight given once by intravenous administration.

CONTRAINDICATIONS Horse: There are no known contraindications to this druge when used as directed. Intra-arterial injection should be avoided. Horses inadvertently injected intra-arterially can show adverse reactions. Signs can be ataxia, incoordination, hyperventilation, hysteria, and muscle weakness. Signs are transient and disappear without antidotal medication within a few minutes. Do not use in horses showing hypersensitivity to flunixin meglumine Cattle: NSAIDs inhibit production of prostaglanding which are important in signaling the initiation of parturition. The use of flunixin can delay parturition and prolong labor which may increase the risk of stillbirth Do not use BANAMINE (flunixin meglumine injection) within 48 hours of expected parturition. Do not use in animals showing hypersensitivity to flunixin mealumine. Use judiciously when renal impairment or gastric ulceration are suspected

RESIDUE WARNING Cattle must not be slaughtered for human consumption within 4 days of the last treatment. Milk that has been taken during treatment and for 36 hours after the last treatment must not be used for food. Not for use in dry dairy cows. A withdrawal period has not been established for this product in preruminating calves. Do not use in calves to be processed for yeal. Not for use in horses intended for food. Approved only for intravenous administration in cattle. Intramuscular administration has resulted in violative residues in the edible tissues of cattle sent to slaughter.

PRECAUTIONS As a class, cyclo-oxygenase inhibitory NSAIDs may be associated with gastrointestinal and renal toxicity. Sensitivity to drug-associated adverse effects varies with the individual patient. Patients at greatest risk for renal toxicity are those that are dehydrated, on concomitant diuretic therapy. or those with renal, cardiovascular, and/or

hepatic dysfunction Since many NSAIDs possess the potential to induce gastrointestinal ulceration. concomitant use of BANAMINE (flunixin meglumine injection) with other antiinflammatory drugs, such as other NSAIDs and corticosteroids, should be avoided or closely monitored. Horse: The effect of BANAMINE (flunixin

meglumine injection) on pregnancy has not been determined. Studies to determ activity of BANAMINE when administered concomitantly with other drugs have not been conducted. Drug compatibility should be monitored closely in patients requiring adjunctive therapy Cattle: Do not use in bulls intended for breeding, as reproductive effects of BANAMINE (flunixin mealumine injection) in these classes of cattle have not been investigated. NSAIDs are known to have potential effects on both parturition (See Contraindications) and the estrous cycle There may be a delay in the onset of estrus if flunixin is administered during the prostaglandin phase of the estrous cycle. NSAIDs are known to have the potential to delay parturition through a tocolytic effect The use of NSAIDs in the immediate postpartum period may interfere with uterine involution and expulsion of fetal membranes Cows should be monitored carefully for placental retention and metritis if BANAMINE is used within 24 hours after parturition

SAFETY Horse: A 3-fold intramuscular dose of 1.5 mg/lb of body weight for 10 consecutive days was safe. No changes were observed in hematology. serum chemistry, or urinalysis values. Intravenous dosages of 0.5 mg/lb daily for 15 days: 15 mg/lb daily for 10 days: and 25 mg/ Ib daily for 5 days produced no changes in blood or urine parameters. No injection site irritation was observed following intramuscular injection of the 0.5 mg/lb recommended dose. Some irritation was observed following a 3-fold dose administered intramuscularly Cattle: No flunixin-related changes (adverse reactions) were noted in cattle administered a 1X (2.2 mg/kg; 1.0 mg/lb) dose for 9 days (three times the maximum clinical duration). Minimal toxicity manifested itself at moderately elevated doses (3X and 5X) when flunixin was administered daily for 9 days. with occasional findings of blood in the feces and/or urine. Discontinue use if hematuria or ecal blood are observed.

ADVERSE REACTIONS In horses, isolated reports of local reactions following intramuscular injection, particularly in the neck have been received. These include localized swelling, sweating, induration, and stiffness. In rare instances in horses, fatal or nonfatal clostridial infections or other infections have been reported in association with intramuscular use of BANAMINE (flunixin meglumine injection). In horses and cattle, rare instances of anaphylactic-like reactions some of which have been fatal, have been reported, primarily following intravenous use.

HOW SUPPLIED BANAMINE (flunixin meglumine injection), 50 mg/mL, is available n 100-mL (NDC 0061-0851-03), and 250 mL (NDC 0061-0851-04) multi-dose vials

Store at or below 25°C (77°F) Do not eze. See the in-use directions provided in the DOSE AND ADMINSTRATION section

REFERENCES

- Johansson M, Anler EL. Gas chromatographic analysis of flunixin in equine urine after extractive methylation. J
- Chromatogr. 1988;427:55-66 2. Odensvik K, Johansson M. Highperformance . liquid chromatography method for determination of flunixin in bovine plasma
- and pharmacokinetics after single and repeated doses of the drug, AM J Vet Res. 1995;56:489-495 Anderson KL, Neff-Davis CA, Davis LE, Bass VD Pharmacokinetics of flunixin meglumine in lactating cattle after single
- and multiple intramuscular and intravenous administrations. AM J Vet Res. 1990;51:1464-1467. Odensvik K. Pharmacokinetics of flunixin and its effect on prostaglandin F2Đ
- metabolite concentrations after oral and intravenous administration in heifers. J Vet Pharmacol Ther. 1995:18:254-259. Hardee GE. Smith JA. Harris SJ.
- Pharmacokinetics of flunixin mealumine in the cow. Res Vet Sci. 1985;39:110-112. Ruckebusch Y, Phaneuf LP, Dunlop R Physiology

of Small and Large Animals. Chapter 2: "Body Fluid Compartments," Philadelphia, Pa: B.C. Decker: 1991:8-18.

7. Kopcha M, Abl AS. Experimental uses of flunixin meglumine and phenylbutazone in food-producing animals. J Am Vet Med Assoc. 1989:194:45-49

- 8. Wagner JG. Significance of ratios of different volumes of distribution in pharmacokinetics. Biopharm & Drug Dispos. 1983:4:263-270.
- 9. Lees P, Higgins AJ. Flunixin inhibits prostaglandin E2 production in equine inflammation. Res Vet Sci. 198437:347-349.
- 10. Landoni MF, Cunningham FM, Lees P. Determination of pharmacokinetics and pharmacodynamics of flunixin in calves by

of pharmacokinetic/pharmacodynamic modeling. Am J Vet Res. 1995;56:786-794.

Distributed by: Intervet Inc d/b/a Merck Animal Health, Madison, NJ 07940 Copyright©2011 Intervet Inc., a subsidiary of Merck and Co., Inc. All rights reserved. Made in Germany Rev 01/17 192273 R4

CPN: 1047018.7

E-SE[®]

Intervet/Merck Animal Health PRODUCT INFORMATION (SELENIUM, VITAMIN E) Injection

FOR VETERINARY USE ONLY NADA #30-315. Approved by FDA

CAUTION

Federal law restricts this drug to use by or on the order of a licensed veterinarian.

DESCRIPTION E-SE Injection is an emulsion of selenium-tocopherol for the prevention and treatment of myositis (Selenium-Tocopherol Deficiency) syndrome in horses. Each mL contains: 5.48 mg sodium selenite (equivalent to 2.5 mg selenium), 50 mg (68 IU) vitamin E (as d-alpha tocopheryl acetate), 250 mg polyoxyethylated vegetable oil, 2% benzyl alcohol (preservative), water for injection g.s. Sodium hydroxide and/or hydrochloric acid may be added to adjust pH.

PHARMACOLOGY It has been demonstrated that selenium and tocopherol exert physiological effects and that these effects are intertwined with sulfur metabolism. Additionally, tocopherol appears to have significant role in the oxidation process, thus suggesting an interrelationship between selenium and tocopherol in overcoming sulfur-induced depletion and restoring norma metabolism. Although oral ingestion of adequate amounts of selenium and tocopherol would seemingly restore normal metabolism, it is apparent that the presence of sulfur and, perhaps, other factors interfere during the digestive process with proper utilization of selenium and tocopherol. When selenium and tocopherol are injected, they bypass the digestive process and exert their full metabolic effects promptly on cell

metabolism. Anti-inflammatory action has been demonstrated by selenium-tocopherol in the Selve Pouch Technique and experimentally induced polyarthritis study in rats

INDICATIONS E-SE Injection is recommended for the control of the following clinical signs when associated with myositis (Selenium-Tocopherol Deficiency) syndrome: rapid respiration, profuse sweating, muscle spasms and stiffness, elevated SGOT

CAUTION Intravenous administration, if elected, should be slow injection. Emulsions injected intramuscularly into the horse may produce transitory local muscle soreness and can be prevented to some degree by injecting deeply (2 to 2 Đ inches). in divided doses, in two or more sites. Do not continue therapy in horses demonstrating such sensitivity. Selenium is toxic if administered in excess. A fixed dose schedule is therefore important (read package insert for each selenium-tocopherol product carefully before using).

WARNINGS Anaphylactoid reactions, some of which have been fatal, have been reported in horses administered E-SE Injection, Signs

include excitement, sweating, trembling ataxia, respiratory distress, and cardiac dysfunction. These reactions have been reported as association both with intravenous and intramuscular injections. It is presently unknown whether the mode of application affects the frequency of such reactions. However, reactions associated with intramuscular injections have been reported to manifest more slowly and hence may give more time to institute treatment for anaphylaxis, such as epinephrine and/or

corticosteroid iniection Medications which have been reported to cause major adverse reactions in horses

should be avoided when E-SE is administered, unless the condition of the animal requires such use.

Not to be used in horses intended for food.

DOSAGE AND ADMINISTRATION

Administration slow intravenous injection (see WARNINGS) or deep intramuscular injections, in divided doses, in two or more sites in the gluteal or cervical muscles. Dosage: 1 mL per 100 pounds of body weight. May be repeated at 5-10 day intervals

PRECAUTIONS Selenium-Tocopherol

Deficiency (STD) syndrome produces a the treatment of edema, (pulmonary variety and complexity of symptoms often insufficiency and acute noninflammatory interfering with a proper diagnosis. Even in selenium deficient areas there are other tissue edema. The continued use of heart disease conditions which produce similar clinical signs. It is imperative that all these conditions be carefully considered prior to insufficiency. treatment of STD syndrome. Serum selenium Cattle levels, elevated SGOT, and creatine levels may SALIX® is indicated for the treatment of serve as aids in arriving at a diagnosis of STD. physiological parturient edema of the mammary gland and associated structures. when associated with other indices. Important Use of only the selenium-CONTRAINDICATIONS-PRECAUTIONS tocopherol product recommended for each

species. Each formulation is designed for the species indicated to produce the maximum efficacy and safety. HOW SUPPLIED 100 mL sterile, multiple-dose

glass vial, NDC 0061-0709-04.

STORAGE Store between 2° and 30°C (36° and 86°F). Protect from freezing.

October 1998 Copyright 1990, 1996, 1999, Intervet Inc., a subsidiary of Merck and Co., Inc. All rights reserved. Made in Germany.

CPN: 1047048.3

SALIX[®]

Intervet/Merck Animal Health (furosemide injection)

FOR VETERINARY USE ONLY

A diuretic-saluretic for prompt relief of

CAUTION Federal law restricts this drug to use by or on the order of a licensed

DESCRIPTION

SALIX® (furosemide) is a chemically distinct diuretic and saluretic pharmacodynamically characterized by the following:

- 1) A high degree of efficacy, low-inherent toxicity and a high therapeutic index 2) A rapid onset of action and of
- comparatively short duration.¹² 3) A pharmacological action in the functional
- area of the nephron, i.e., proximal and distal tubules and the ascending limb of the loop of Henle.2,3,4
- 4) A dose-response relationship and a ratio of minimum to maximum effective dose range greater than tenfold.12 5) It may be administered orally or

parenterally. It is readily absorbed from the intestinal tract and well tolerated.

The intravenous route produces the most rapid diuretic response. The CAS Registry Number is 54-31-9. SALIX®, a diuretic, is an anthranilic acid derivative with the following structural



Generic name: Furosemide (except in United Kingdom-furosemide). Chemical name: 4-chloro-N-furfurvI-5sulfamovlanthranilic acid.

ACTIONS The therapeutic efficacy of SALIX® is from the activity of the intact and unaltered molecule throughout the nephron, inhibiting the reabsorption of sodium not only in the proximal and distal tubule but also in the ascending limb of the loop of Henle. The prompt onset of action is a result of the drug's rapid absorption and a poor lipid solubility. The low lipid solubility and a rapid renal excretion minimize the possibility of its accumulation in tissues and organs or crystalluria. SALIX® has no inhibitory effect on carbonic anhydrase or aldosterone activity in the distal tubule. The drug possesses diuretic activity either in presence of acidosis or alkalosis.1,2,3,4,5,6

INDICATIONS Dogs. Cats & Horses: SALIX® is an effective diuretic possessing a wide therapeutic range. Pharmacologically it promotes the rapid removal of abnormally retained extracellular fluids. The rationale for the efficacious use of diuretic therapy is determined by the clinical pathology producing the edema, SALIX® is indicated fo congestion, ascites) associated with cardiac stimulants, such as digitalis or its glycosides is

indicated in cases of edema involving cardiac

SALIX® is a highly effective diuretic-saluretic which if given in excessive amounts may result in dehydration and electrolyte imbalance. Therefore, the dosage and schedule may have to be adjusted to the patient's needs. The animal should be observed for early signs of electrolyte imbalance, and corrective measures administered. Early signs of electrolyte imbalance are: increased thirst, lethargy drowsiness or restlessness, fatigue, oliguria, gastro-intestinal disturbances and tachycardia. Special attention should be given to potassium levels. SALIX® may lower serum calcium levels and cause tetany in rare cases of animals having an existing hypocalcemic tendency,10,11,12,13,1 Although diabetes mellitus is a rarely reported disease in animals, active or latent diabetes mellitus may on rare occasions be exacerbated by SALIX®. While it has not been reported in animals the use of high doses of salicylates, as in rheumatic diseases, in conjunction with SALIX® may result in salicylate toxicity because of competition for renal excretory sites. Transient loss of auditory capacity has been experimentally produced in cats following intravenous injection of excessive doses of SALIX® at a very rapid rate.^{15,16,17} Electrolyte balance should be monitored prior to surgery in patients receiving SALIX®. Imbalances must be corrected by administration of suitable fluid therapy SALIX® is contraindicated in anuria. Therapy should be discontinued in cases of progressive renal disease if increasing azotemia and oliguria occur during the treatment. Sudden alterations of fluid and electrolyte imbalance in an animal with cirrhosis may precipitate hepatic coma therefore observation during period o therapy is necessary. In hepatic coma and in states of electrolyte depletion, therapy should not be instituted until the basic condition is improved or corrected. Potassium supplementation may be necessary in cases routinely treated with potassium-depleting steroids.

WARNINGS SALIX[®] is a highly effective diuretic and if given in excessive amounts as with any diuretic may lead to excessive diuresis which could result in electrolyte imbalance, dehydration and reduction of plasma volume enhancing the risk of circulatory collapse, thrombosis, and embolism. Therefore, the animal should be observed for early signs of fluid depletion with electrolyte imbalance, and corrective measures administered. Excessive loss of potassium in patients receiving digitalis or i

ts glycosides may precipitate digitalis toxicity Caution should be exercised in animals administered potassium-depleting steroids. It is important to correct potassium leficiency with dietary supplementation. Caution should be exercised in prescribing enteric-coated potassium tablets. There have been several reports in human literature, published and unpublished, concerning non-specific small-bowel lesions consisting of stenosis, with or without ulceration, associated with the administration of enteric-coated thiazides with potassium salts. These lesions may occur with entericcoated potassium tablets alone or when they are used with nonenteric-coated thiazides, or certain other oral diuretics. These small-bowel lesions may have caused obstruction. hemorrhage, and perforation. Surgery was frequently required, and deaths have occurred. Available information tends to implicate enteric-coated potassium salts although lesions of this type also occur spontaneously. Therefore, coated potassiumcontaining formulations should be administered only when indicated and should be discontinued immediately if abdominal pain distention. nausea, vomiting, or gastrointestinal bleeding occurs. Human patients with known sulfonamide

sensitivity may show allergic reactions to SALIX®; however, these reactions have not been reported in animals.

Sulfonamide diuretics have been reported to decrease arterial responsiveness to pressor amines and to enhance the effect of tubocurarine. Caution should be exercised in administering curare or its derivatives to patients undergoing therapy with SALIX® and it is advisable to discontinue SALIX® for one day prior to any elective surgery.

WARNING

CATTLE: Milk taken from animals during treatment and for 48 hours (four milkings) after the last treatment must not be used for food. Cattle must not be slaughtered for food within 48 hours following last treatment.

HORSES: Do not use in horses intended for human consump

DOSAGE AND ADMINISTRATION The usual dosage of SALIX® is 1 to 2 mg/lb. body veight (approximately 2.5 to 5 mg/kg) The lower dosage is suggested for cats Administer once or twice daily at 6 to 8 hou intervals either orally, intravenously, or tramuscularly. A prompt diuresis usually ensues from the initial treatment. Diuresis may be initiated by the parenteral administration of SALIX® Injection and ther maintained by oral administration. The dosage should be adjusted to the individual's response. In severe edematous or refractory cases, the dose may be doubled or increased by increments of 1 mg per pound body weight. The established effective dose should be administered once or twice daily. The daily schedule of administration can be timed to control the period of micturition for the convenience of the client or veterinarian. Mobilization of the edema may be most efficiently and safely accomplished by utilizing an intermittent daily dosage schedule, i.e., every other day or 2 to 4 consecutive days weekly

Diuretic therapy should be discontinued after reduction of the edema, or maintained after determining a carefully programmed dosage schedule to prevent recurrence of edema. For long-term treatment, the dose can generally be lowered after the edema has once been reduced. Re-examination and consultations with client will enhance the establishment of a satisfactorily programmed dosage schedule. Clinical examination and serum BUN. CO2 and electrolyte determinations should be performed during the early period of therapy and periodically thereafter, especially in refractory cases. Abnormalities should be corrected or the drug temporarily withdrawn

DOSAGE The solution is acceptable for use when clear, colorless to pale yellow to pale brown. Do not use this solution if it appears discolored. Do not puncture the stopper more than 32 times. DOG AND CAT

Administer intramuscularly or intravenously 1/4 to 1/2 mL per 10 pounds body weight. Administer once or twice daily, permitting a 6 to 8 hour interval between treatments. Ir refractory or severe edematous cases, the

dosage may be doubled or increased by increments of 1 mg per pound body weight as recommended in preceding paragraphs, "Dosage and Administration" HORSE

The individual dose is 250 mg to 500 mg (5 to 10 mL) administered intramuscularly or intravenously once or twice daily at 6 to 8 hour intervals until desired results are achieved. The veterinarian should evaluate the degree of edema present and adjust dosage schedule accordingly. Do not use in horses intended for human consumption. CATTLE

The individual dose administered intramuscularly or intravenously is 500 mg (10 mL) once daily or 250 mg (5 mL) twice daily at 12 hour intervals. Treatment not to

exceed 48 hours postparturition Milk taken from animals during treatment and for 48 hours (four milkings) after the last treatment must not be used for food. Cattle must not be slaughtered for food within 48 hours following last treatment.

HOW SUPPLIED/STORAGE AND HANDLING

SALIX® (furosemide) Injection 5% Each mL contains: 50 mg furosemide as a diethanolamine salt preserved and stabilized with myristyl-gamma-picolinium chloride 0.02%, EDTA sodium 0.1%, sodium sulfite 0.1% with sodium chloride 0.2% in distilled water, pH adjusted with sodium hydroxide Available in 50 mL multidose vials

Storage Conditions Store between 15° and 30°C (59° and 86°F). Protect from freezing. Protect from light. Use contents within 28 days of first vial puncture.

TOXICOLOGY

Acute Toxicity The following table illustrates low acute toxicity of SALIX® in three different species. (Two values indicate two different studies.)

LD₅₀ of SALIX® in mg/kg body weight

SPECIES	INTRAVENOUS	
Mouse	308	
Rat	680	
Dog	>300 and >464	

*NOTE: The lower value for the rat oral LD was obtained in a group of fasted animals; the higher figure is from a study performed in fed rats. Toxic doses lead to convulsions, ataxia. paralysis and collapse. Animals surviving toxic dosages may become dehydrated and depleted of electrolytes due to the massive diuresis and saluresis.

Chronic Toxicity Chronic toxicity studies with SALIX® were done in a one-vear study in rats and dogs. In a one-year study in rats, renal tubular degeneration occurred with all doses higher than 50 mg/kg. A six-month study in dogs revealed calcification and scarring of the renal parenchyma at all doses above 10 mg/

Reproductive Studies Reproductive studies were conducted in mice, rats and rabbits. Only in rabbits administered high doses (equivalent to 10 to 25 times the recommended average dose of 2 mg/kg for dogs, cats, horses, and cattle) of furosemide during the second trimester period did unexplained maternal deaths and abortions occur. The administration of SALIX® is not recommended during the second trimester of pregnancy.

REFERENCES

1. Timmerman, R.J.; Springman, F.R., and Thoms, R.K.: Evaluation of Furosemide, a New Diuretic Agent. Current Therapeutic Research 6(2):88-94, February 1964.

2. Muschaweck, R., and Hajdu, P.: Die salidiuretische Wirksamkeit der Chlor-N-(2furvlmethyl)-sulfamyl-anthranilsaure Arzneimittel-Forschung 14:44-47, 1964. (The Saluretic Action of 4-Chloro-N-(2furyImethyl)-5-sulfamyl-anthranilic acid)

3. Suki, W.; Rector, Jr., F.C., and Seldin, D.W.; The Site of Action of Furosemide and Othe Sulfonamide Diuretics in the Dog. Journal of Clinical Investigation 44(9): 1458-14691965

- 4. Deetjen, P.: Mikropunktionsunter-suchungen zur Wirkung von Furosemid. Pflugers Archiv fuer die Gesamte Physiologie 284:184-190, 1965 (Micropuncture Studies of the Action of Furosemide)
- 5. Berman, L.B., and Ebrahimi, A.: Experiences with Eurosemide in Renal Disease

Proceedings of the Society for Experimental Biology and Medicine 188:333- structure is: 336. February 1965.

Schmidt, H.A.E.: "Animal Experiments with S35 Tagged Lasix® in Canine and Ovine." Radio-chemical Pharmacological Laboratory, Farbwerke Hoechst, Frankfurt, West Germany

Haussler, A., and Hajdu, P.: "Methods Biological Identification and Results of Studies on Absorption, Elimination and Metabolism." Research Laboratories Farbwerke Hoechst, Frankfurt, West Germany

8. Wilson, A.F., and Simmons, D.H.; Diuretic Action in Hypochloremic Dogs. Clinical Research 14(1):158, January 1966.

9. Hook, J.B., and Williamson, H.E.; Influence of Probenecid and Alterations in Acid-Base Balance of the Saluretic Activity of Eurosemide, Journal of Pharmacology and Experimental Therapeutics: 149(3):404-408,

10. Antoniou, L.D.: Fisner, G.M.: Slotkoff, L.M. and Lilienfield, L.S.: Sodium and Calcium Transport in the Kidney. Clinical Research 15(4):476, December 1967. 11 Duarte C.G.: Effects of Eurosemide (E) and Ethacrynic Acid (ETA) on the Renal learance of Phosphate (Cp), Ultrafilterable Calcium (CUfCa) and Magnesium (CUfMg).

Clinical Research 15(2):357. April 1967. 12. Duarte, C.G.: Effects of Ethacrynic Acid and Furosemide on Urinary Calcium, Phosphate and Magnesium, Metabolism

17:867-876. October 1968. 13. Nielsen, S.P.; Andersen, O., and Steven, K.E.: Magnesium and Calcium Metabolism during Prolonged Furosemide (Lasix®) Administration to Normal Rats, Acta Pharmacol. et Toxicol. 1969, 27:469-479. 14. Reimold, E.W.: The effect of Furosemide or Hypercalcemia Due to Dihydrotachysterol.

Metabolism 21(7), July 1972. 15. Brown, R.D., and McElwee, Jr., T.W.: Effects of Intra-Arterially and Intravenously

- Administered Ethacrynic Acid and Furosemide on Cochlear N, in Cats. Toxicology and Applied Pharmacology 22: 589-594 1972
- 16. Mathog, R.H.; Thomas, W.G., and Hudson, W.R.: Ototoxicity of New and Potent Diuretics. Archives of Otolaryngology 92(l):7-13. July 1970.
- 17. Mathog, R.H., and Matz, G.J.: Ototoxic Effects of Ethacrynic Acid. Annals of Otolaryngology Vol. 81, 1972. Distributed by: Intervet Inc (d/b/a Merck

Animal Health), Madison, NJ 07940 SALIX[®] Injection 5% Made in Germany by

Intervet International GmbH NADA # 34-478. Approved by FDA

www.merck-animal-health-usa.com Rev 9/16 156707 R2

CPN: 1047329.3

REGU-MATE[®] Intervet/Merck Animal Health (altrenogest)

ORAL PROGESTIN FOR USE IN ANIMALS ONLY SOLUTION 0.22% (2.2 mg/mL)

For suppression of estrus in mares. Suppression of estrus allows for a predictable occurrence of estrus following drug withdrawal in mares with ovarian follicles 20 mm or greater. Suppression of estrus will facilitate: Attainment of regular cyclicity during the transition from winter anestrus to the physiological breeding season. Management of prolonged estrus

conditions Scheduled breeding during the physiological breeding season.

WARNING: DO NOT USE IN HORSES

INTENDED FOR HUMAN CONSUMPTION. Keep this and all medication out of the reach of children.

CAUTION

Federal law restricts this drug to use by or on the order of a licensed veterinarian.

DESCRIPTION

GU-MATE® (altrenogest) Solution 0.22% contains the active synthetic progestin, altrenogest. The chemical name is 17α -allyl 17B-hydroxyestra-4.9.11-trien-3-one. The CAS Registry Number is 850-52-2. The chemical



Each mL of REGU-MATE® (altrenogest) Solution 0.22% contains 2.2 mg of altrenogest in an oil solution.

ACTIONS

REGU-MATE® (altrenogest) Solution 0.22% produces a progestational effect in mares.

INDICATIONS REGU-MATE[®] (altrenogest) Solution 0.22% is indicated to suppress estrus in mares. Suppression of estrus allows for a predictable occurrence of estrus following drug withdrawal. This facilitates the attainment of regular cyclicity during the transition from winter anestrus to the physiological breeding season. Suppression of estrus will also facilitate management of prolonged estrus conditions. Suppression of estrus may be used to facilitate scheduled. breeding during the physiological breeding season

CONTRAINDICATIONS REGU-MATE® (altrenogest) Solution 0.22% is contraindicated for use in mares having a previous or current history of uterine inflammation (i.e., acute, subacute, or chronic endometritis). Natural or synthetic gestager therapy may exacerbate existing low-grade or "smoldering" uterine inflammation into a fulminating uterine infection in some instances.

PRECAUTIONS Various synthetic progestins. including altrenogest, when administered to rats during the embryogenic stage of pregnancy at doses manyfold greater than the recommended equine dose caused fetal anomalies, specifically masculinization of the female genitalia

DOSAGE AND ADMINISTRATION While

wearing protective gloves, remove shipping cap and seal; replace with enclosed plastic dispensing cap. Remove cover from bottle dispensing tip and connect luer lock syringe (without needle). Draw out appropriate volume of REGU-MATE® solution. (Note: Do not remove syringe while bottle is inverted as spillage may result.) Detach syringe and administer solution orally at the rate of 1 mL per 110 pounds body weight (0.044 mg/kg) once daily for 15 consecutive days. Administer solution directly on the base of the mare's tongue or on the mare's usual grain ration Replace cover on bottle dispensing tip to prevent leakage. Excessive use of a syringe may cause the syringe to stick; therefore, replace syringe as necessary.

DOSAGE CHART

Approximate Weight in Pounds	Dose in mL
770	7
880	8
990	9
1100	10
1210	11
1320	12

WHICH MARES WILL RESPOND TO REGU-MATE® (altrenogest) SOLUTION 0.22%:

nsive clinical trials have de that estrus will be suppressed in approximately 95% of the mares within three days; however, the post-treatment response depended on the level of ovarian activity when treatment was initiated. Estrus in mares exhibiting regular estrus cycles during the breeding season will be suppressed during treatment; these mares return to estrus four to five days following treatment and continue to cycle normally. Mares in winter anestrus with small follicles continued in anestrus and failed to exhibit normal estrus following withdrawal.

Response in mares in the transition phase between winter anestrus and the summe breeding season depended on the degree of follicular activity. Mares with inactive ovaries and small follicles failed to respond with normal cycles post-treatment, whereas a higher proportion of mares with ovarian follicles 20 mm or greater in diameter exhibited normal estrus cycles posttreatment. REGU-MATE® (altrenogest) Solution 0.22% was very effective for suppressing the prolonged estrus behavior frequently observed in mares during the transition period (February, March and April). In addition, a high proportion of these mares responded with regular estrus cycles post-treatment

SPECIFIC USES FOR REGU-MATE® (altrenogest) SOLUTION 0.22%: SUPPRESSION OF ESTRUS TO

1. Facilitate attainment of regular cycles during the transition period from winter anestrus to the physiological breeding season. To facilitate attainment of regular cycles during the transition phase, mares should be examined to determine the degree of ovarian activity. Estrus in mares with inactive ovaries (no follicles greater than 20 mm in diameter) will be suppressed but these mares may not begin regular cycles following treatment. However, mares with active ovaries (follicles greater than 20 mm in diameter) frequently respond with regular post-treatment estrus cycles. 2. Facilitate management of the mare

exhibiting prolonged estrus during the transition period. Estrus will be suppressed in mares exhibiting prolonged behavioral estrus either early or late during the transition period. Again, the posttreatment response depends on the level of ovarian activity. The mares with greater ovarian activity initiate regular cycles and conceive sooner than the inactive mares. REGU-MATE® (altrenogest) Solution 0.22% may be administered early in the transition period to suppress estrus in mares with inactive ovaries to aid in the management of these mares or to mares later in the transition period with active ovaries to prepare and schedule the mare for breeding

3. Permit scheduled breeding of mares during the physiological breeding season. T permit scheduled breeding, mares which are regularly cycling or which have active ovarian function should be given REGU-MATE® (altrenogest) Solution 0.22% daily for 15 consecutive days beginning 20 days before the date of the planned estrus. Ovulation will occur 5 to 7 days following the onset of estrus as expected for nontreated mares. Breeding should follow usual procedures for mares in estrus. Mares may be regulated and scheduled either individually or in groups.

ADDITIONAL INFORMATION

A 3-year well controlled reproductive safety study was conducted in 27 pregnant mares and compared with 24 untreated control mares. Treated mares received 2 mL REGU MATE® (altrenogest) Solution 0.22% /110 lb body weight (2 x dosage recommended for estrus suppression) from day 20 to day 325 of gestation. This study provided the following data:

1. In filly offspring (all ages) of treated mares clitoral size was increased. 2. Filly offspring from treated mares had

shorter interval from Feb. 1 to first ovulation than fillies from their untreated mare counterparts.

3. There were no significant differences in reproductive performance between treated and untreated animals (mares & their respective offspring) measuring the following

parameters: interval from Feb. 1 to first ovulation, in mares only

• mean interovulatory interval from first to second cycle and second to third cycle mares only.

 follicle size, mares only. • at 50 days gestation, pregnancy rate in

treated mares was 81.8% (9/11) and

untreated mares vas 100% (4/4)

- after 3 cycles, 11/12 treated mares were pregnant (91.7%) and 4/4 untreated mares
- were pregnant (100%).
- colt offspring of treated and control mares reached puberty at approximately the same age (82 & 84 weeks respectively.)
- stallion offspring from treated and control mares showed no differences in seminal volume,
- spermatozoal concentration, spermatozoa motility, and total sperm per ejaculate. stallion offspring from treated and control mares showed no difference in sexual
- behavior testicular characteristics (scrotal width

testis weight, parenchymal weight, epididymal weight and height, testicular height, width & length) were the same between stallion offspring of treated and control mares.

medical attention

labeling to the physician

HOW SUPPLIED

(2.2 mg/mL).

Made in France

NAC NO.: 1047378.2

PROTAZIL®

(1.56% DICLAZURIL)

Intervet/Merck Animal Health

ANTIPROTOZOAL PELLETS

FOR ORAL USE IN HORSES ONLY

NADA #141-268, Approved by FDA

and a molecular structure as follows:

Diclazuril is an anticoccidial (antiprotozoal)

compound with activity against several

PROTAZIL® (diclazuril) is supplied as oral

as a top-dress in feed. Inert ingredients

include dehydrated alfalfa meal, wheat

pellets containing 1.56% diclazuril to be mixed.

middlings, cane molasses and propionic acid

PROTAZII ® (1.56% diclazuril) Antiprotozoal

Pellets are indicated for the treatment of

equine protozoal myeloencephalitis (EPM)

caused by Sarcocystis neurona in horses

Dosage: PROTAZIL® (1.56% diclazuril) is

for 28 days. The quantity of PROTAZIL®

per kg (29 mg pellets/lb) of body weight.

Administration: To achieve this dose, weigh

the horse (or use a weigh tape). Scoop up

corresponding to the dose for the horse's

One 2.4-lb bucket of PROTAZIL® will treat

bucket of PROTAZIL® will treat five 1100-lb

CONTRAINDICATIONS Use of PROTAZIL®

WARNINGS For use in horses only. Do not

(1.56% diclazuril) Antiprotozoal Pellets is

contraindicated in horses with known

use in horses intended for human

hypersensitivity to diclazuril.

one 1274-lb horse for 28 days. One 10-lb

mLs of Pellets

20

30

40

50

60

70

80

body weight using the following chart:

PROTAZIL® to the level (cup mark)

Weight Range of Horses (lb)

275-524

525-774

775-1024

1025-1274

1275-1524

1525-1774

1775-2074

horses for 28 days.

administered as a top dress in the horse's

daily grain ration at a rate of 1 mg diclazuri

per kg (0.45 mg diclazuril/lb) of body weight

necessary to deliver this dose is 64 mg pellets

DOSAGE AND ADMINISTRATION

genera of the phylum Apicomplexa.

Diclazuril, (±)-2,6-dichloro-a-(4-

solution

01/07

141990 R1

CAUTION

DESCRIPTION

(preservative).

INDICATIONS

chlorophenyl)-4-

Store at or below 25°C (77°F).

Available in 1000mL plastic bottles

Animal Health), Summit, NJ 07901

NADA # 131-310, Approved by FDA

If Swallowed: Do not induce vomiting. REGU-

MATE® (altrenogest) Solution 0.22% contains

supervised by a physician because of possible

pulmonary damage via aspiration of the oil

base. If possible, bring the container and

REGU-MATE® (altrenogest) Solution 0.22%

Each mL contains 2.2 mg altrenogest in an oil

Manufactured for: Intervet Inc (d/b/a Merck

an oil. Call a physician. Vomiting should be

REFERENCES Shoemaker, C.F., E.L. Squires, and R.K. Shideler, 1989. Safety of Altrenogest in Pregnant Mares and on Health and Development of Offspring. Eq. Vet. Sci. (9); No. 2: 69-72. Squires, E.L., R.K. Shideler, and A.O. McKinnon, 1989. Reproductive Performance of Offspring from

Mares Administered Altrenogest During Gestation Eq. Vet. Sci. (9): No. 2: 73-76 WARNING For oral use in horses only. Keep

this and all other medications out of the reach of children. Do not use in horses intended for human consumption

HUMAN WARNINGS:

Skin contact must be avoided as REGU-MATE® (altrenogest) Solution 0.22% is readily absorbed through unbroken skin. Protective gloves must be worn by all persons handling this product. Pregnant women or women who suspect they are pregnant should not handle REGU-MATE® (altrenogest) Solution 0.22%, Women of child bearing age should exercise extreme caution when handling this product. Accidental absorption could lead to a disruption of the menstrual cycle or prolongation of pregnancy. Direct contact with the skin should therefore be avoided Accidental spillage on the skin should be washed off immediately with soap and

INFORMATION FOR HANDLERS: WARNING: REGU-MATE® (altrenogest) Solution 0.22% is readily absorbed by the skin. Skin contact must be avoided: protective gloves must be worn when handling this product.

Effects of Overexposure

There has been no human use of this specific product. The information contained in this section is extrapolated from data available on other products of the same pharmacological class that have been used in humans. Effects anticipated are due to the progestational activity of altrenogest Acute effects after a single exposure are possible; however, continued daily exposure has the potential for more untoward effects such as disruption of the menstrual cycle, uterine or abdominal cramping, increased or decreased uterine bleeding, prolongation of pregnancy and headaches. The oil base may also cause complications if swallowed. In addition, the list of people who should not handle this product (see below) is based upon the known effects of progestins used in humans on a chronic basis.

PEOPLE WHO SHOULD NOT HANDLE THIS PRODUCT

- 1. Women who are or suspect they are pregnant
- 2. Anyone with thrombophlebitis or thromboembolic disorders or with
- a history of these events. 3. Anyone with cerebral-vascular or
- coronary-artery disease.
- 4. Women with known or suspected
- carcinoma of the breast. 5. People with known or suspected
- estrogen-dependent neoplasia.
- 6. Women with undiagnosed vaginal bleeding. 7. People with benign or malignant tumors

contraceptives or other estrogen-

containing products

Accidental Exposure

exposure.

soap and water.

which developed during the use of oral

8. Anyone with liver dysfunction or disease

Altrenogest is readily absorbed from contact

with the skin. In addition, this oil based

Altrenogest should not penetrate intact

rubber or impervious aloves: however, if

the contaminated area covered by such

occlusive materials may have increased

absorption. The following measures are

Skin Exposure: Wash immediately with

Eye Exposure: Immediately flush with

plenty of water for 15 minutes. Get

recommended in case of accidental

there is leakage (i.e., pinhole, spillage, etc.).

product can penetrate porous gloves.

consumption. Not for human use. Keep out of reach of children.

PRECAUTIONS The safe use of PROTAZIL® (1.56% diclazuril) Antiprotozoal Pellets in horses used for breeding purposes, during pregnancy, or in lactating mares has not beer evaluated. The safety of PROTAZIL® (1.56% diclazuril) Antiprotozoal Pellets with concomitant therapies in horses has not been evaluated.

ADVERSE REACTIONS There were no adverse effects noted in the field study which could be ascribed to diclazuril. To report suspected adverse reactions to obtain a MSDS, or for technical assistance call 1-800-224-5318.

CLINICAL PHARMACOLOGY

The effectiveness of diclazuril in inhibiting merozoite production of Sarcocystis neurona and S. falcatula in bovine turbinate cell. cultures was studied by Lindsay and Dubey (2000).¹ Diclazuril inhibited merozoite production by more than 80% in cultures of S. neurona or S. falcatula treated with 0.1 ng/ml diclazuril and greater than 95% inhibition of merozoite production (IC,) was observed when infected cultures were treated with 1.0 ng/mL diclazuril. The clinical relevance of the in vitro cell culture data has not been

Federal (U.S.A.) law restricts this drug to use PHARMACOKINETICS IN THE HORSE by or on the order of a licensed veterinarian. The oral bioavailability of diclazuril from the PROTAZIL® (1.56% diclazuril) Antiprotozoal Pellets at a 5 mg/kg dose rate is approximately 5%. Related diclazuril concentrations in the cerebrospinal fluid (CSF) range between 1% and 5% of the concentrations observed in the plasma. (4.5-dihydro-3.5-dioxo-12.4-triazin-2(3H)-vl) Nevertheless, based upon equine pilot study benzeneacetonitrile, has a molecular formula data, CSF concentrations are expected to of C, H, Cl, N, O, a molecular weight of 407.64, substantially exceed the in vitro IC_{os} estimates for merozoite production (Dirikolu et al., 1999)². Due to its long terminal elimination half-life in horses (approximately 43-65 hours), diclazuril accumulation occurs with once-daily dosing. Corresponding steady state blood levels are achieved by approximately Day 10 of administration.

> EFFECTIVENESS Two hundred and fourteen mares, stallions, and geldings of various breeds, ranging in age from 9.6 months to 30 years, were enrolled in a multi-center field study. All horses were confirmed EPMpositive based on the results of clinical examinations and laboratory testing, including CSF Western Blot analyses. Horses were administered PROTAZIL® (1.56% diclazuril) Antiprotozoal Pellets at doses of 1, 5, or 10 mg diclazuril/kg body weight as a top-dress on their daily grain ration for 28 days. The horses were then evaluated for clinical changes via a modified Mayhew neurological scale on Day 48 as follows: 0. Normal, neurological deficits not detected. 1. Neurological deficits may be detectable at

normal gaits: signs exacerbated with manipulative procedures (e.g., backing turning in tight circles, walking with head elevation, truncal swaying, etc.). 2. Neurological deficit obvious at normal gaits or posture; signs exacerbated with manipulative procedures.

3. Neurological deficit very prominent at normal gaits: horses give the impression they may fall (but do not) and buckle or fall with manipulative procedures 4. Neurological deficit is profound at normal gait: horse frequently stumbles or trips and may fall at normal gaits or when manipulative procedures were utilized. 5. Horse is recumbent, unable to rise. Each horse's response to treatment was compared to its pre-treatment values Successful response to treatment was defined as clinical improvement of at least one grade by Day 48 3 conversion of CSF to Western Blot-negative status for S. neurona or achievement of Western Blot-negative CSF status without improvement of 1 ataxia grade. Forty-two horses were initially evaluated for effectiveness and 214 horses were evaluated for safety. Clinical condition was evaluated by the clinical investigator's subjective scoring and then corroborated by evaluation of the neurological examination videotapes by a masked panel of three equine veterinarians. Although 42 horses were evaluated for clinical effectiveness, corroboration of clinical effectiveness via videotape evaluation was

not possible for one horse due to missing

neurologic examination videotapes. Therefore, this horse was not included in the success rate calculation.

Based on the numbers of horses that seroconverted to negative Western Blot status, and the numbers of horses classified as successes by the clinical investigators, 28 of 42 horses (67%) at 1 mg/kg were considered successes. With regard to independent expert masked videotape assessments, 10 of 24 horses (42%) at 1 mg/ kg were considered successes. There was no clinical difference in effectiveness among the 1, 5, and 10 mg/kg treatment group results. Adverse events were reported for two of the 214 horses evaluated for safety. In the first case, a horse was enrolled showing severe neurologic signs. Within 24 hours of dosing, the horse was recumbent, biting, and exhibiting signs of dementia. The horse died. and no cause of death was determined. In the second case, the horse began walking stiffly approximately 13 days after the start of dosing. The referring veterinarian reported that the horse had been fed grass clippings and possibly had laminitis

ANIMAL SAFETY PROTAZIL® (1.56% diclazuril) Antiprotozoal Pellets were administered to 30 horses (15 males and 15 females, ranging from 5 to 9 months of age) in a target animal safety study. Five groups of 6 horses each (3 males and 3 females) received 0. 5 (5X), 15 (15X), 25 (25X) or 50 (50X) mg diclazuril/kg (2.27mg/lb) body weight/day for 42 consecutive days as a topdress on the grain ration of the horse. The variables measured during the study included: clinical and physical observations, body weights, food and water consumption hematology, serum chemistry, urinalysis, fecal analysis, necropsy, organ weights, gross and histopathologic examinations. The safety of diclazuril top-dress administered to horses at 1 mg/kg once daily cannot be determined based solely on this study because of the lack of an adequate control group (control horses tested positive for the test drug in plasma and CSE). However, possible findings associated with the drug were limited to elevations in BUN. creatinine. and SDH and less than anticipated weight gain. Definitive test article-related effects were decreased grain/top-dress consumption in horses in the 50 mg/kg group

In a second target animal safety study, PROTAZIL® (1.56% diclazuril) Antiprotozoal Pellets were administered to 24 horses (12 males and 12 females, ranging from 2 to 8 years of age). Three groups of 4 horses/sex/group received 0, 1, or 5 mg diclazuril/kg body weight/day for 42 days as a top-dress on the grain ration of the horse. The variables measured during the study included physical examinations, body weights, food and water consumption, hematology, and serum chemistry. There were no test article-related findings seen during the study.

STORAGE INFORMATION

Store between 15°C to 30°C (59°F to 86°F).

HOW SUPPLIED

PROTAZIL® (1.56% diclazuril) Antiprotozoal Pellets are supplied in 2.4-lb (1.1 kg) and 10-lb (4.5 kg) buckets.

REFERENCE

- 1. Lindsay, D. S., and Dubey, 1. J. P. 2000. Determination of the activity of diclazuril against Sarcocystis neurona and Sarcocystis falcatula in cell cultures. J. Parasitology 86(1):164-166.
- 2. Dirikolu, L., Lehner, F., Nattrass, C., Bentz, B. G., Woods, W. E., Carter, W. E., Karpiesiuk, W. G., Jacobs, J., Boyles, J., Harkins, J. D., Granstrom, D. E. and Tobin, T. 1999. Diclazuril in the horse: Its identification and detection and preliminary pharmacokinetics. J. Vet. Pharmacol Therap. 22:374-379.

Intervet Inc d/b/a Merck Animal Health, 556 Morris Avenue, Summit, NJ 07901 Copyright © 2014 Intervet Inc., a subsidiary of Merck & Co. Inc.All rights reserved.

2.4 lbs (1.1 kg)	07-2014
10 lbs (4.5 kg)	09-2011

NAC NO.: 1047490.1

Approved by FDA under ANADA # 200-239

DOLOREX® Intervet/Merck Animal He (butorphanol tartrate injection)

CAUTION Federal law restricts this drug to use by or on the order of a licensed veterinarian.

DESCRIPTION DOLOREX (butorphanol tartrate injection) is a totally synthetic, centrally acting, narcotic agonist-antagonist analgesic with potent antitussive activity. It is a member of the phenanthrene series. The chemical name is Morphinan-3, 14-diol, 17-(cyclobutylmethyl)-, (-)-(S- (R*, R*))- 2, 3- dihydroxybutanedioate (1:1) (salt). It is a white crystalline, water soluble substance having a molecular weight of 477.55; its molecular formula is C₂₁H₂₉NO₂•C₄H₆O₆



Each mL of DOLOREX contains 10 mg butorphanol base (as butorphanol tartrate), 3.3 mg citric acid, 6.4 mg sodium citrate, 4.7 ma sodium chloride, and 01 ma benzethonium chloride, q.s. with water for injection.

COMPARATIVE PHARMACOLOGY In animals,

rphanol has been demonstrated to be 4 to 30 times more potent than morphine and pentazocine (Talwin®-V) respectively.1 In humans butorphanol has been shown to have 5 to 7 times the analgesic activity of morphine and 20 times that of pentazocine.^{2,3} Butorphanol has 15 to 20 times the oral antitussive activity of codeine or dextromethorphan in dogs and guinea pigs.4

As an antagonist, butorphanol is approximately equivalent to nalorphine and 30 times more potent than pentazocine.1

Cardiopulmonary depressant effects are minimal after treatment with butorphanol as monstrated in dogs⁵, humans^{6,7} and horses.⁸ Unlike classical narcotic agonist analgesics which are associated with decreases in blood pressure reduction in heart rate, and concomitant release of histamine, butorphanol does not cause histamine release.¹ Furthermore, the cardiopulmonary effects of butorphanol are not distinctly dosage related but rather reach a ceiling fect beyond which further dosage increases result in relatively lesser effects.

Reproduction studies performed in mice and rabbits revealed no evidence of impaired fertility or harm to the fetus due to butorphanol tartrate. In the female rat, parenteral administration was associated with increased nervousness and decreased care for newborn, resulting in a decreased survival rate of the newbor This nervousness was seen only in the rat species.

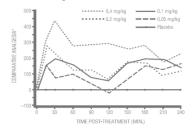
EQUINE PHARMACOLOGY

Following intravenous injection in horses, butorphanol is largely eliminated from the blood within 3 to 4 hours. The drug is extensiv metabolized in the liver and excreted in the urine.

In ponies, butorphanol given intramuscularly at a dosage of 0.22 mg/kg was shown to alleviate experimentally induced visceral pain for about 4 hours.^s

In horses, intravenous dosages of butorphanol ranging from 0.05 to 0.4 mg/kg were shown to be effective in alleviating visceral and superficial pain for at least 4 hours.

Analgesic Effects of Butorphanol Given at Various Dosages in Horses with Abdominal Pain



A definite dosage-response relationship was detected in that butorphanol dosage of 0.1 mg/kg was more effective than 0.05 mg/kg, but not different from 0.2 mg/kg, in alleviating deep abdominal pain.

ACUTE EQUINE STUDIES

apid intravenous administration of butorphanol at a dosage of 2.0 mg/kg (20 times the mended dosage) to a previously unmedicated horse resulted in a brief episode of inability to stand, muscle fasciculation, a convulsive seizure of 6 seconds duration, and recovery within 3 minutes. The same dosage administered after 10 successive daily 1.0 mg/kg dosages of butorphanol resulted only in transient

sedative effects. During the 10-day course of administration at 1.0 mg/kg (10 times the recommended use level) in 2 horses, the only detectable drug effects were transient behaviora changes typical of narcotic agonist activity. These included muscle fasciculation about the head and neck, dysphoria, lateral nystagmus, ataxia, and salivation. Repeated administration of butorphance at 1.0 mg/kg (10 times the recommended dosage) every 4 hours for 48 hours caused constipation in one of two horses.

SUBACUTE EQUINE STUDIES

Horses were found to tolerate butorphanol given ntravenously at dosages of 0.1, 0.3, and 0.5 mg/ ka every 4 hours for 48 hours followed by once daily injections for a total of 21 days. The only detectable drug effects were slight transient ataxia observed occasionally in the high dosage group. No clinical, laboratory, or gross or histopathologic evidence of any butorphanolrelated toxicity was encountered in the horses.

INDICATIONS DOLOREX (butorphanol tartrate injection) is indicated for the relief of pain associated with colic in adult horses and yearlings. Clinical studies in the horse have shown that butorphanol tartrate injection alleviates abdomina pain associated with torsion, impaction, intussusception, spasmodic and tympanic colic. and postpartum pain.

WARNING

FOR USE IN HORSES ONLY. NOT FOR USE IN HORSES INTENDED FOR HUMAN CONSUMPTION.

CAUTION DOLOREX, a potent analgesic, should be used with caution with other sedative analgesic drugs as these are likely to produce additive effects

There are no well controlled studies using butorphanol in breeding horses, weanlings, and foals. Therefore, the drug should not be used in these arouns

ADVERSE REACTIONS In clinical trials in horses, nost commonly observed side effect was slight ataxia which lasted 3 to 10 minutes. Marked ataxia was reported in 1.5% of the 327 horses treated. Mild sedation was reported in 9% of the

DOSAGE

The recommended dosage in the horse is 0.1 mg butorphanol per kilogram of body weight (0.05 mg/lb) by intravenous injection. This is equivalent to 5 mL DOLOREX for each 1000 lb body weight The dose may be repeated within 3 to 4 hours. but treatment should not exceed 48 hours. Preclinical model studies and clinical field trials in horses demonstrate that the analgesic effects of butorphanol are seen within 15 minutes following injection and persist for about 4 hours.

HOW SUPPLIED

DOLOREX is supplied in 50 mL vials (Order Code 0.017070) Store at or below 25°C (77°F).

REFERENCES

- ircio, A.W. et al. The Pharmacology of Butorphanol. Arch Int Pharmacodyn Ther 220 (2): 231-257, 1976.
- Dobkin, A.B. *et al.* Butorphanol and Pentazocine in Patients with Severe Postoperative Pain. Clin Pharmacol Ther
- 18:547-553, 1975. Gilbert, M.S. et al. Intramuscular Butorphanol and Meperidine in Postoperative Pain. Clin.
- Pharmacol Ther 20:359-364, 1976. Cavanagh, R.L. et al. Antitussive Properties of Butorphanol. Arch Int Pharmacodyn Ther
- 220 (2): 258-268, 1976. Shurig, J.E. *et al.* Effect of Butorphanol and Morphine on Pulmonary Mechanics, Arterial Blood Pres-sure, and Venous Plasma Histamine in the Anesthetized Dog. Arch Int Pharmacodyn Ther 233:296-304, 1978.
- Nagashmina, H. et al. Respiratory and Circulatory Effects of Intravenous Butorphano and Morphine. *Clin Pharm Ther* 19:735-745,
- Popio, K.A. et al. Hemodynamic and Respiratory Effects of Morphine and Butorphanol. Clin Pharm Ther 23:281-287, 1978.
- Robertson, J.T. and W.W. Muir. Cardiopulmonary Effects of Butorphane
- Tartrate in Horses. Am J Vet Res 42:41-44, 1981. 9 Kalpravidh M et al Effects of Butorphanol Flunixin, Levorphanol, Morphine, Pentazocine
- and Xylazine in Ponies. Am J Vet Res 45:217-

Intervet Inc d/b/a Merck Animal Health Madison, NJ 07940 Rev. 08/20 By: INTERVET INTERNATIONAL GmbH neim - Germany

PANACUR[®]

Intervet/Merck Animal Health (fenbendazole)

Paste 10% (100 mg/g) Equine Dewormer

DESCRIPTION: PANACUR® (fenbendazole) Paste 10% contains the active anthelmintic, fenbendazole. The chemical name of fenbendazole is methyl 5-(phenylthio)-2benzimidazole carbamate. The chemical structure is:



Each gram of PANACUR® (fenbendazole) Paste 10% contains 100 mg of fenbendazole and is flavored with artificial apple-cinnamon liauid.

ACTIONS:

The antiparasitic action of PANACUR® (fenbendazole) Paste 10% is believed to be due to the inhibition of energy metabolism in the parasite

INDICATIONS:

PANACUR® (fenbendazole) Paste 10% is indicated for the control of large strongyles (Strongvlus edentatus, S. equinus, S. vulgaris). encysted early third stage (hyobiotic), late third stage and fourth stage cyathostome larvae, small strongyles, pinworms (Oxyuris equi), ascarids (Parascaris equorum), and arteritis caused by fourth stage larvae of Strongylus vulgaris in horses. PANACUR® (fenbendazole) Paste 10% is approved for use concomitantly with an approved form of trichlorfon. Trichlorfon is approved for the treatment of stomach bots (Gasterophilus spp.) in horses. Refer to the manufacturer's label for directions foruse and cautions for trichlorfon.

PRECAUTIONS:

Side effects associated with PANACUR® (fenbendazole) Paste 10% could not be established in well-controlled safety studies in horses with single doses as high as 454 mg/ Ib (1,000 mg/kg) and 15 consecutive daily doses of 22.7 mg/lb (50 mg/kg). Particularly with higher doses, the lethal action of fenbendazole may cause the release of antigens by the dying parasites. This phenomenon may result in either a local or systemic hypersensitive reaction. As with any drug, these reactions should be treated symptomatically. PANACUR® (fenbendazole) Paste 10% has been evaluated for safety in pregnant mares

during all stages of gestation with doses as high as 11.4 mg/lb (25 mg/kg) and in stallions with doses as high as 11.4 mg/lb (25 mg/kg). No adverse effects on reproductivity were detected. The recommended dose for control of 4th stage larvae of Strongylus vulgaris, 4.6 mg/lb (10 mg/kg) daily for 5 consecutive days, has not been evaluated for safety in stallions or pregnant mares.

Internal Parasites: Regular deworming at intervals of six to eight weeks may be required due to the possibility of reinfection.

Migrating Tissue Parasites: In the case of 4th stage larvae of *Strongylus vulgaris*, treatment and retreatment should be based on the life cycle and the epidemiology. Treatment should be initiated in the spring and repeated in the fall after a six month interval.

Optimum Deworming Program for control of S. vulgaris: Optimum reduction of S. vulgaris infections is achieved by reducing the infectivity of the pastures. When horses are running on pasture, in temperate North America, maximum pasture infectivity occurs in October-December. If horses are removed from those pastures in January, pasture infectivity will decline to zero by July 1. Egg production of S. vulgaris is minimal from January through April, peaking in August and declining to minimal values in Decembe

Recommended Deworming Program ** December 1, February 1, April 1, June 1, August 1, October 1.

The two treatments that are in bold type are the recommended periods when the 5 day

treatment regimen for the control of the migrating larvae of S.vulgaris should be performed. *For other areas in the world, retreatment periods for the migrating larvae of S. vulgaris may be different; consult with your veterinarian.

CAUTIONS: Keep this and all medications out of the reach of children.

When using PANACUR® (fenbendazole) Paste 10% concomitantly with trichlorfon, refer to the manufacturer's labels for use and cautions for trichlorfon

WARNING: Do not use in horses intended for human consumption

DOSAGE

PANACUR® (fenbendazole) Paste 10% is administered orally at a rate of 2.3 mg/lb (5 mg/kg) for the control of large strongyles, small strongyles, and pinworms. One syringe will deworm a 1,100 lb horse. For foals and weanlings (less than 18 months of age) where ascarids are a common problem, the recommended dose is 4.6 mg/lb (10 mg/kg); one syringe will deworm a 550 lb horse. For control of encysted early third stage (hypobiotic), late third stage and fourth stage cyathostome larvae, and fourth stage larvae of *Strongylus vulgaris*, the recommended dose is 4.6 mg/lb (10 mg/kg) daily for 5 consecutive days; administer one syringe for each 550 lbs body weight per day.

SEE PRECAUTIONS FOR RETREATMENT RECOMMENDATIONS.

DIRECTIONS FOR USE:

Determine the weight of the horse Remove syringe tip 3. Turn the dial ring until the edge of the ring nearest the tip lines up with zero. 4. Depress plunger to advance paste to tip. 5. Now set the dial ring at the graduation nearest the weight of the horse (do not underdose).

6. Horse's mouth must be free of food. 7. Insert nozzle of syringe through the interdental space and deposit the paste on the back of the tongue by depressing the plunger.

HOW SUPPLIED:

PANACUR® (fenbendazole) Paste 10.% Equine Dewormer is supplied in 25 g syringes Store at or below 25°C (77°F).

CONSULT YOUR VETERINARIAN FOR ASSISTANCE IN THE DIAGNOSIS, TREATMENT AND CONTROL OF PARASITISM.

Made in France Distributed by: Intervet Inc (d/b/a Merck Animal Health), Summit, NJ 07901 NADA # 120-648, Approved by FDA For use in animals only. Restricted Drug (California) - Use only as Directed 147109 R2 CPN: 1047340.2

EQUINE SALES TEAM

Ron McDaniel Director, Equine Sales

Amy Lenhart 402-672-8146 Inside Sales, New England

Jeff Baldridge 308-530-0407 IA, KS, MO, MN, ND, NE, SD

Kip Boule 407-448-2722 AL, FL, GA

Booth Farwell 443-686-1014 DE, MD, NJ, E. PA, NY, N. WV

John Ford 720-666-5635 CO, ID, MT, WY

Pete Hale 512-917-1998 NM. TX. SW. LA

Jennifer Little 916-201-4418 AK, N. CA, N. NV, OR, WA

Steve Montemarano 740-972-6554

IL, IN, MI, OH, W. PA, WI

Amber Pierce 734-589-7108 AR, LA, MS, OK, TX

Michelle Simpson 859-509-4369 KY, N. MS, TN

Jessica Steffien 909-227-0023 S. CA, AZ. S. NV, UT, HI

Andrew Stetson 919-448-7039 NC, SC, S. WV, VA

Bryant Craig, DVM **Christina Taylor**, RVT

800-521-5767

800-521-5767

EQUINE PROFESSIONAL SERVICES

866-349-3497

D. Craig Barnett, DVM Earl Gaughan, DVM, Dipl. ACVS **Duane Chappell**, DVM Chrissie Schneider, DVM, MS, **DABVP** (Equine Practice)

CUSTOMER SERVICE

Merck Animal Health 2 Giralda Farms • Madison. NJ 07940

www.merck-animal-health-equine.com



2 Giralda Farms • Madison, NJ 07940 • merck-animal-health-usa.com • 800-521-5767 Copyright © 2021 Intervet Inc., d/b/a/ Merck Animal Health, a subsidiary of Merck & Co., Inc. All Rights reserved.

